Do you have something to hide?[™]



Artificial Rocks » Backflow Enclosures Home & Garden Products » Address Plaques

WHY USE DEKORRA ARTIFICIAL ROCKS?

- » RealRock[™] material perfectly simulates natural stone
- » Color and texture are part of the material, not painted on
- » Lightweight and completely hollow
- » Incredibly durable—will not fade in the sun or crack in cold weather
- » Heavy-duty ground stakes included with each rock
- » Constructed of recyclable materials and are recyclable
- » Made in the USA
- » ASSE standard 1060 certification available
- » Also available in PRO-R™ foamed wall construction

IN STOCK COLORS









AB - Autumn Bluff

OPTIONAL PRO-R™ THERMAL WALL CONSTRUCTION

Improves wall strength and insulating value. Black Polyethylene foam wall structure is not sprayed in but added as part of the manufacturing process. Available in RB-Riverbed color only.



SS - Sandstone

CONCEALS:

- » Well/Septic up to 18" tall » Centrifugal Pumps
- » Small Pump Systems
- » Backflow Assemblies



31"L × 26"W × 21"H WT. 8 lbs

CONCEALS:

ш

G

MO

Ū

П

- » Flat Face for Address Plaques
- » Curb Stops
- » Outdoor Electrical Outlets » Septic/Sewer Cleanouts
- Shown with optional 650H-M Address Plaque





24"L × 12"W × 121/2"H WT. 21/2 lbs



- » Valve Box Lids
- » Pond Filters » Aeration Devices
- » Well/Septic Pipes up to 12" tall

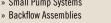


30"L \times 23"W \times 18"H WT. 4 lbs

™ Ш 0

CONCEALS:

- » Well/Septic up to 24" tall » Utility Pedestals
- » Small Pump Systems





27"L \times 21"W \times 25"H WT. 8 lbs



- » Septic Cleanouts » Curb Stops
- » Outdoor Electrical Outlets



 $19"L \times 14"W \times 12"H WT. 2½ lbs$



MO

Ш



- » Backflow Assemblies up to 2" in diameter, 30" long, and 19" high
- » External Water Pumps Also may use with optional Address Plaque



39"L × 21"W × 21"H WT. 10 lbs

MO

CONCEALS:

- » High Profile Septic/Holding Tanks Lids up to 30" in diameter and up to 20" tall
- Backflow Assemblies up to 2" in diameter
- » Pumping Systems
- » Satellite Dishes

Also may use with optional Address Plaque.



56"L × 42"W × 30"H WT. 28 lbs

CONCEALS:


- » Well Pipes up to 18" tall
- » Septic Vent Pipes up to 20" tall » Pressure Vacuum Breakers
- » Outdoor Electrical Outlets



15"L × 14"W × 23"H WT. 6 lbs



» Septic Risers and Manhole Lids up to 30" in diameter, plus Junction Box, up to 12" high.



 $34"L \times 32"W \times 15"H WT. 12 lbs$

MO Ō

O

CONCEALS:

- » Pressure Tanks up to 38" tall » Well Assemblies
- » Electrical Transformers
- » Pool Filter and Pump Equipment





CONCEALS:

- » Septic Risers and Manhole Lids up to 24" in diameter and up to 4" high.
- » Water Garden Skimmer » Valve Box Lids



31"L \times 27"W \times 6"H WT. 6 lbs



CONCEALS:

» Septic Risers and Manhole Lids up to 30" in diameter, plus Junction Box, up to 7" high.



36"L \times 36"W \times 9"H WT. 12 lbs



П

CONCEALS:

- » Telephone and Cable Pedestals up to 13" wide and up to 33" high.
- » Tall Septic Vents
- » Irrigation Controls

Also may use with optional Address Plaque.



 $18"L \times 17"W \times 34"H WT. 8 lbs$



132 Planter Rock:

asse

302-BG

» Patio Planter—will hold a 10½" nursery pot



132-W Water Feature:

» Pump included

35"L \times 25"W \times 12"H WT. 9 lbs

301-BG-CV

(CageView[™])



USNI

Ö

PO



Freeze protection for exposed plumbing

- » Waterproof polyethylene construction with sealed seams
- » 5 year rated UV resistant materials
- » Securing grommets on most models
- » Use pouch with or without enclosure



CONCEALS:

- » Pressure tanks up to 60" tall
- » Well Assemblies
- » Electric Transformers
- » Pool Filter and Pump Equipment



COMING

CONCEALS:

» Backflow Assemblies

SOON!

 $25"L \times 8"W \times 23"H$

Our Backflow Enclosures are designed to cover backflow

» Two piece design; includes cover and base

assemblies and sprinkler system components.

301-BG

- » Lockable and tamper resistant design » Includes mounting hardware and foam vents
- » Impact and weather resistant protection
- » Heavy-duty polyethylene construction

301 DIMENSIONS $34\frac{1}{2}$ "L × $16\frac{1}{2}$ "W × $26\frac{1}{2}$ "H 302 DIMENSIONS $48\text{"L} \times 17\text{"W} \times 27\frac{1}{2}\text{"H}$

ASSE Standard 1060 Certified Options for Rocks

C3 No Freeze Protection: non-insulated

C1 Freeze Protection: with insulation and heat cable



COLOR KEY



and Backflow Enclosures

C2 Freeze Retardant: with insulation

Granite

11/2" Vent Louver 710-CP 3" Vent Louver 711-CP

6 ft. Heating Cable 751-HTP 12 ft. Heating Cable 752-HTP

Pre-assembled electric heating cables are available in six and twelve foot lengths. Intended for installation on metal or plastic pipes for freeze protection.

Insulated Pouch 602 - 24"L × 24"H

- » Freeze protection for backflow devices and top discharge wells
- » Compatible with Dekorra Rock Enclosures 101, 102 and 301

Insulated Pouch 603 - 48"L × 24"H

- » Freeze protection for large backflow devices
- » Compatible with Dekorra Rock Enclosure 103, 116 and 302

Insulated Pouch 604 - 60"L × 48"H

- » Freeze protection for pressure tanks and well assemblies
- » Compatible with Dekorra Rock Enclosure 104

Insulated Pouch 607 - 16"L × 21"H

- » Freeze protection for pressure vacuum breakers
- » Compatible with Dekorra Rock Enclosure 107

Insulated Pouch 609 - 24"L × 16"H

- » Freeze protection for small backflow devices
- » Compatible with Dekorra Rock Enclosure 109

Insulated Pouch 610 - 34"L × 24"H

- » Freeze protection for backflow devices
- » Compatible with Dekorra Rock Enclosure 110

Insulated Pouch 614 - 60"L × 60"H

- » Freeze protection for pressure tanks and well assemblies
- » Compatible with Dekorra Rock Enclosure 114

Insulated Pouch 616 - 48"L × 30"H

- » Freeze protection for backflow devices
- » Compatible with Dekorra Rock Enclosure 116

MODEL 210 - RAISED GARDEN BOX

- » Light-weight, simulated stone
- » Simple one piece design; no assembly required
- » 16" depth for growing rooted plants
- » Elevated to make gardening easy on back and knees
- » Durable, impact and weather resistant construction

MODEL 210-WF - WATER FEATURE

$62"L \times 46"W \times 16"H WT. 59 lbs$

- » Self contained water feature
- » Easy set up and maintenance
- » Generous 86 gallon capacity » Durable watertight construction
- » Suitable for fish and plants



- $21"L \times 21"W \times 7"H WT. 7 lbs$ » Easy to install
- » Add tranquil moving water
- » Assists in water oxygenation and cooling for better fish and water plant health

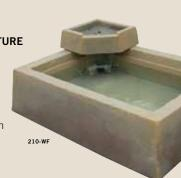
COLOR KEY

















MODEL 400 - 10"L \times 5"W \times 4"H WT. 1 lb each 16 blocks per kit. Creates 12 linear ft. of edging or 52" diameter ring. Includes ground stakes.



BLOCK EDGING KIT AND TREE RING

- » Lightweight simulated stone blocks— 1/20th the weight of real stone. » Ground stakes included. Just stake
- blocks in place and cover flange with sod or ground cover.
- » Durable all-weather construction resistant to impact and line trimmers.
- » Can be used in a curved or straight line.

CG



template - 3.5 oz. spunbond weed barrier

CUSTOM ENGRAVED ADDRESS PLAQUES (Nonreturnable)

- » Three dimensional metallic-faced text and trim
- » No maintenance—made from weatherproof composite plastic that won't fade or crack and no painting necessary
- » Stainless steel mounting hardware included



Rectangle Size and **Shape Options**

Shape Options **652H-M** 12"L × 6"H

Medium plaques work with 113 & 105 Rocks Large plaques work with 103 & 110 Rocks.















Other wall mount designs available, visit www.dekorraproducts.com







CONCEALS:

» External Water Pumps





Backflow Assemblies up to







S

N

П



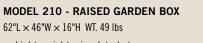


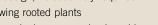
4" Vent Screen 712-CP Use for ventilation of rock enclosures. Specify color match.











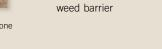










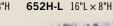








650H-M 12"L×6"H **651H-M** 12"L×6"H **650H-L** 16"L×8"H **651H-L** 16"L×8"H



Designer Size and

CB=Copper/Black GB=Gold/Black NB=Nickel/Black

